PRODUCT INFORMATION

Description 12-24V DOT LED High & Low Beam

Heated Headlight with Chrome Inner

Bezel - Single Light

 Height
 176.53 mm / 6.95 in

 Width
 176.53 mm / 6.95 in

 Depth
 99.82 mm / 3.93 in

Shape Round

Outer Lens Material Polycarbonate

Outer Lens ColorClearHousing MaterialAluminumHousing ColorGreyBezel ColorChrome

Retrofits 2S1 "PAR56" or 7" round headlights

Minimum Operating $-40 \, ^{\circ}\text{C} \, / \, -40 \, ^{\circ}\text{F}$

Temperature

Maximum Operating $65 \, ^{\circ}\text{C} \, / \, 149 \, ^{\circ}\text{F}$

Temperature

Connector or Wiring

Mating ConnectorH4 AMP#172615-2Product Weight2.31 lbs / 1.05 kgsShipping Weight3.35 lbs / 1.52 kgs

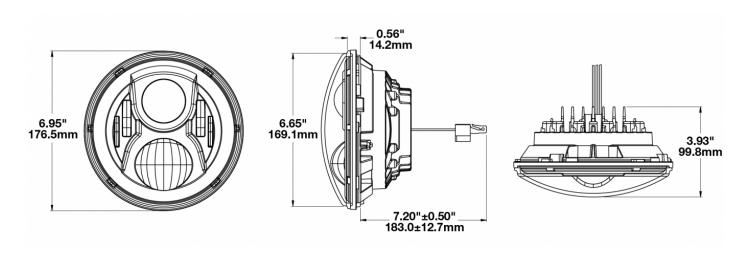








PRODUCT DIMENSIONS



ELECTRICAL SPECIFICATIONS

Input Voltage 12-24V DC 9-32V DC **Operating Voltage**

Transient Spike Protection 150V Peak @ 1 HZ-100 Pul

Black Wire Ground **Yellow Wire** Low Beam **White Wire** High Beam

Current Draw 5.1A @ 12V DC (High Beam)

4.0A @ 12V DC (Low Beam) 3.1A @ 24V DC (High Beam) 2.4A @ 24V DC (Low Beam)



www.jwspeaker.com • speaker@jwspeaker.com • 262.251.6660



REGULATORY STANDARDS COMPLIANCE











Buy America Standards FMVSS 108 s10.1 (Table XIX) IEC IP67

Eco Friendly FMVSS 108 s10.1 (Table XVIII)

PHOTOMETRIC SPECIFICATIONS

Raw Lumen Output 3,200 (High Beam); 1,770 (Low

Beam

Effective Lumen 1,260 (High Beam); 750 (Low

Output Beam)

Candela Output 54,000 (High Beam) 35,003 (Low

Beam)

Nominal LED Color

Temperature

Beam Pattern(s)

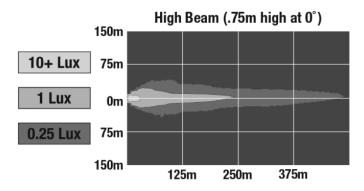
5000 K

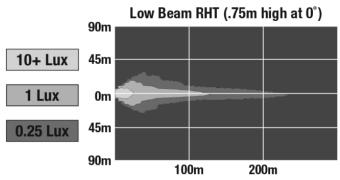
Forward Lighting - High Beam

(DOT)

Forward Lighting - Low Beam

(DOT)







APPLICATIONS





















ADDITIONAL INFORMATION

This light has been updated with Dual Burn™ high beam optics.

This technology combines your high and low beam when turning on your high beam, providing the driver with both widespread visibility along with a powerful punch of light down the road.



Installation:

Headlight must be securely mounted and properly aimed such that the beam pattern cut off line complies with all applicable regulations. If you are not familiar with the legal requirements for aiming your headlights, please see a professional service provider. We recommend that headlights are aimed with a headlight aiming system for proper alignment.

PRODUCT WARNINGS

For California residents:

▲ WARNING: Cancer and reproductive harm - www.P65Warnings.ca.gov.

▲ AVERTISSEMENT: Cancer et effet nocif sur la reproduction - www.P65Warnings.ca.gov.



ACCESSORIES



Part Number 8000381

H4/H4 Anti-Flicker Harness for J.W. Speaker LED headlights



Part Number 3156351

Mounting Ring Kit for 7" Round (PAR56) Headlights



Part Number 3266081

Jumper Harness H4/H13 for 8700 Evolution & 8710 Series



Part Number 8000311

Anti-Flicker Harness H4/H13 for 8700 Evolution Series Headlights



Part Number 8200411

Wire Harness for 7" Motorcycle Headlights



Part Number 8200791

Thomas Built Bus 7inch Headlight Mounting Kit



Part Number 8201111

Black Polycarbonate Bucket for 7" Round (PAR56) Headlight



RELATED PRODUCTS



Part Number 0554941 12-24V DOT LED High & Low Beam Headlight & Low Beam Headlight with Black Inner Bezel - Single Light



Part Number 0554961 12-24V DOT LED High with Chrome Inner Bezel - Single Light



Part Number 0554981 12-24V DOT LED High & Low Beam Headlight with Black Inner Bezel & Mounting Ring -Single Light



Part Number 0554991 12-24V DOT LED High & Low Beam Headlight with Chrome Inner Bezel & Mounting Ring - Single Light



Part Number 0556281 12-24V DOT LED High & Low Beam Heated Headlight with Black Inner Bezel - Single Light



Part Number 0556301 12-24V ECE LED RHT High & Low Beam Heated Headlight with Black Inner Bezel -Single Light - FP & DRL



Part Number 0556311 12-24V ECE LED RHT High & Low Beam Heated Headlight with Chrome Inner Bezel -Single Light - FP&DRL