PRODUCT INFORMATION

Description 12V DOT LED Non-Adaptive Headlight

and Yamaha FZ-07 (2014-2017) Fitment

Kit

 Height
 223.00 mm / 8.78 in

 Width
 217.00 mm / 8.54 in

 Depth
 103.00 mm / 4.06 in

Shape Stylized

Outer Lens Material Hardcoated Polycarbonate

Outer Lens Color Clear

Housing Material Die-Cast Aluminum

Housing Color Black
Bezel Color Black

Mounting Hardware Custom Mounting Kit for FZ-07

Description

Minimum Operating $-40 \, ^{\circ}\text{C} \, / \, -40 \, ^{\circ}\text{F}$

Temperature

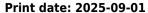
Maximum Operating 65 °C / 149 °F

Temperature

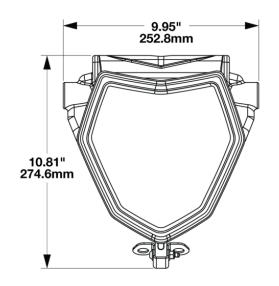
Connector or WiringIntegral ConnectorMating ConnectorDeutsch DT06-6S

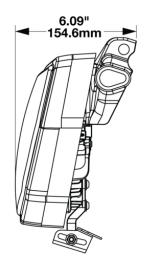


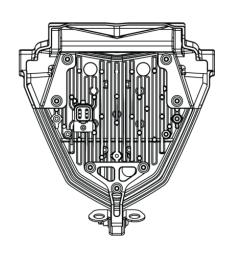




PRODUCT DIMENSIONS







ELECTRICAL SPECIFICATIONS

Input Voltage13.5V DCOperating Voltage9-16V DCYellow WireLow BeamWhite WireHigh BeamRed WireFront PostionBlack WireGround

 Current Draw
 2.5A @ 13.5V DC (Low Beam)

 2.6A @ 13.5V DC (High Beam)

0.4A @ 13.5V DC (Front Position)

REGULATORY STANDARDS COMPLIANCE

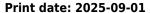








Buy America Standards FMVSS 108 s10.1 (Table XX) Eco Friendly



PHOTOMETRIC SPECIFICATIONS

Raw Lumen Output 3,360 (High Beam); 2,240 (Low

Beam)

Effective Lumen 1,260 (High Beam); 870 (Low

Output Beam)

Candela Output 51,000 (High Beam); 10,000 (Low

Beam) 5000 K

Nominal LED Color

Temperature

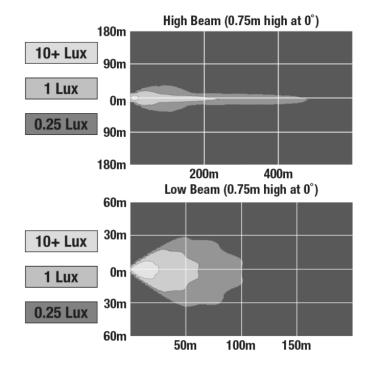
Beam Pattern(s) Forward Lighting - High Beam

(DOT)

Forward Lighting - Low Beam

(DOT)

Signalization - Front Position



APPLICATIONS



INSTALLATION & APPLICATION INFORMATION

The Adaptive (0561923) and Non-Adaptive (0561933) Yamaha FZ-07 Fitment Kits are designed for 2014-2017 Yamaha FZ-07s.



ADDITIONAL INFORMATION

Included in Box:

- 1x Non-Adaptive Model 8693 Headlight
- 1x Model 8693 Yamaha FZ07 Wire Assembly
- 1x Upper Bracket
- 1x Mid Bracket
- 1x Lower Bracket
- 1x Lock Nut
- 7x 12mm Screws
- 9x Flat Washers

PRODUCT WARNINGS

For California residents:

WARNING: Cancer and reproductive harm - <u>www.P65Warnings.ca.gov</u>.

AVERTISSEMENT: Cancer et effet nocif sur la reproduction - www.P65Warnings.ca.gov.



RELATED PRODUCTS



Part Number 0561251 12V DOT/ECE LED High & Low Beam Adaptive Headlight with Black Inner Bezel



Part Number 0561843 12V DOT LED Adaptive Headlight and Honda Grom Gen 2 (2016 -2021) Fitment Kit



Part Number 0561853 12V DOT LED Non-Adaptive Headlight and Honda Grom Gen 2 (2016 -2021) Fitment Kit



Part Number 0561903 12V DOT LED Adaptive Headlight and Ducati Monster 796 (2011-2014) & 696 (2009-2014) Fitment Kit



Part Number 0561913 12V DOT LED Non-Adaptive Headlight and Ducati Monster 796 (2011-2014) & 696 (2009-2014) Fitment Kit



Part Number 0561923 12V DOT LED Adaptive Headlight and Yamaha FZ-07 (2014-2017) Fitment Kit