#### **PRODUCT INFORMATION**

**Description** 12V DOT LED Adaptive Headlight and

Yamaha FZ-07 (2014-2017) Fitment Kit

 Height
 223.00 mm / 8.78 in

 Width
 217.00 mm / 8.54 in

 Depth
 103.00 mm / 4.06 in

**Shape** Stylized

Outer Lens Material Hardcoated Polycarbonate

Outer Lens Color Clear

Housing Material Die-Cast Aluminum

Housing Color Black
Bezel Color Black

**Mounting Hardware** (x1) M6-1-Custom Mounting Kit for

**Description** FZ-07 **Mounting Type** Custom

Minimum Operating -40 °C / -40 °F

**Temperature** 

**Maximum Operating** 65 °C / 149 °F

**Temperature** 

**Connector or Wiring** Harness P/N: 3272440 (Fargo

CN-03M59 to Deutsch DT06-6S)

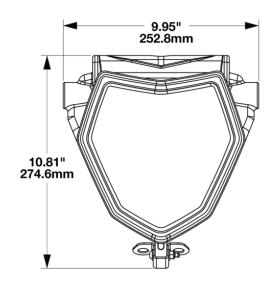
Mating Connector Deutsch DT06-6S

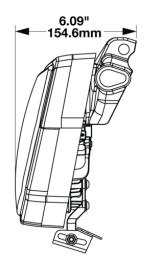


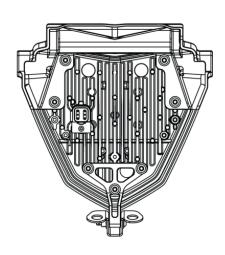




### **PRODUCT DIMENSIONS**







#### **ELECTRICAL SPECIFICATIONS**

Input Voltage13.5V DCOperating Voltage9-16V DC

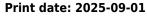
**Transient Spike Protection** 150V Peak @ 1 HZ-100 Pulses

Yellow Wire Low Beam
White Wire High Beam
Red Wire Front Position
Black Wire Ground

**Current Draw** 2.5A @ 13.5V DC (Low Beam)

2.6A @ 13.5V DC (High Beam) 0.4A @ 13.5V DC (Front Position)

3.6A @ 13.5V DC (Low Beam at Full Lean) 4.5A @ 13.5V DC (High Beam at Full Lean)



### **REGULATORY STANDARDS COMPLIANCE**









Buy America Standards FMVSS 108 s10.1 (Table XX)

Eco Friendly

### PHOTOMETRIC SPECIFICATIONS

Raw Lumen Output 3,360 (High Beam); 2,240 (Low

Beam)

**Effective Lumen** 1,260 (High Beam); 870 (Low

Output Beam)

Candela Output 51,000 (High Beam); 10,000 (Low

Beam) 5000 K

**Nominal LED Color** 

Temperature

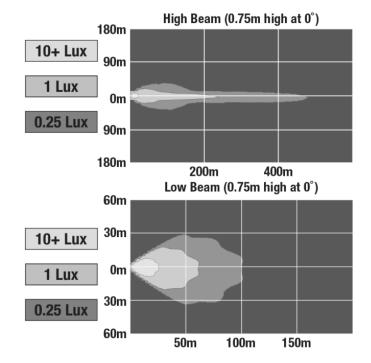
**Beam Pattern(s)** Forward Lighting - High Beam

(DOT)

Forward Lighting - Low Beam

(DOT)

Signalization - Front Position



### **APPLICATIONS**



#### **INSTALLATION & APPLICATION INFORMATION**

The Adaptive (0561923) and Non-Adaptive (0561933) Yamaha FZ-07 Fitment Kits are designed for 2014-2017 Yamaha FZ-07s.

### **ADDITIONAL INFORMATION**

#### **Included in Box:**

- 1x Adaptive Model 8693 Headlight
- 1x Model 8693 Yamaha FZ07 Wire Assembly
- 1x Upper Bracket
- 1x Mid Bracket
- 1x Lower Bracket
- 1x Lock Nut
- 7x 12mm Screws
- 9x Flat Washers

### **PRODUCT WARNINGS**

For California residents:

▲ WARNING: Cancer and reproductive harm - www.P65Warnings.ca.gov.

AVERTISSEMENT: Cancer et effet nocif sur la reproduction - www.P65Warnings.ca.gov.



### **RELATED PRODUCTS**



Part Number 0561251 12V DOT/ECE LED High & Low Beam Adaptive Headlight with Black Inner Bezel



Part Number 0561843 12V DOT LED Adaptive Headlight and Honda Grom Gen 2 (2016 -2021) Fitment Kit



Part Number 0561853 12V DOT LED Non-Adaptive Headlight and Honda Grom Gen 2 (2016 -2021) Fitment Kit



Part Number 0561903 12V DOT LED Adaptive Headlight and Ducati Monster 796 (2011-2014) & 696 (2009-2014) Fitment Kit



Part Number 0561913 12V DOT LED Non-Adaptive Headlight and Ducati Monster 796 (2011-2014) & 696 (2009-2014) Fitment Kit



Part Number 0561933 12V DOT LED Non-Adaptive Headlight and Yamaha FZ-07 (2014-2017) Fitment Kit